

Opcom

MONTHLY MARKET REPORT

APRIL 2022



Day-Ahead Market - April 2022

Number of registered participants on Day Ahead Market: **330** Number of active market participants [participants/month]: **219** Average number of active market participants [participants/day]: **200** Average price (arithmetic mean) [euro/MWh]: **174.30** Average price (weighted mean) [euro/MWh]: **179.47** Total traded volume [MWh]: **2,007,699.5** Average traded volume [MWh/h]: **2,788.5** DAM Share of forecasted net consumption [%]: **47.74** Value [mil. euro]: **360.33**

Period	Total Traded Volume [MWh]	Average Traded Volume [MWh/h]	DAM Share [%]	Average Price [euro/MWh]	Value of Transactions [euro]
April 2021	2,438,233.4	3,386.4	51.98%	62.80	155,572,689.63
April 2022	2,007,699.5	2,788.5	47.74%	174.30	360,328,398.96
Variation	-17.66%	-17.66%	-8.16%	▲ +177.57%	▲ +131.61%

Period	Total Traded Volume [MWh]	Average Traded Volume [MWh/h]	DAM Share [%]	Average Price [euro/MWh]	Value of Transactions [euro]
March 2022	2,035,757.4	2,739.9	41.35%	274.22	573,439,772.94
April 2022	2,007,699.5	2,788.5	47.74%	174.30	360,328,398.96
Variation	-1.38%	▲ +1.77%	▲ +15.45%	-36.44%	-37.16%

Intraday Market - April 2022

Number of registered participants on IDM: **144** Number of active market participants [participants/month]: **69** Average price (weighted mean) [euro/MWh]: **173.68** Total traded volume [MWh]: **108,889.4** Average traded volume [MWh/h]: **151.2** IDM Share of forecasted net consumption [%]: **2.59** Value [mil. euro]: **18.91**

Period	Total Traded Volume [MWh]	Average Traded Volume [MWh/h]	IDM Share [%]	Average price (weighted mean) [euro/MWh]	Value of Transactions [euro]
April 2021	99,253.7	137.9	2.12%	66.50	6,600,206.98
April 2022	108,889.4	151.2	2.59%	173.68	18,911,380.65
Variation	▲ +9.71%	▲ +9.71%	▲ +22.36%	+161.17%	▲ +186.53%

Period	Total Traded Volume [MWh]	Average Traded Volume [MWh/h]	IDM Share [%]	Average price (weighted mean) [euro/MWh]	Value of Transactions [euro]
March 2022	118,511.9	159.5	2.41%	296.34	35,120,000.82
April 2022	108,889.4	151.2	2.59%	173.68	18,911,380.65
Variation	-8.12%	-5.18%	▲ +7.56%	-41.39%	-46.15%

Centralised Market for Bilateral Contracts - April 2022

Extended Auctions Mechanism – CMBC - EA operational until May 8, 2020

Traded Bilateral Contracts with Delivery in April:

- Number: 36
- Total traded volume [MWh]: 118,080.000
- Market Share of forecasted net consumption [%]: 2.81
- Average price (weighted mean) [euro/MWh]: 55.14
- Value [mil. euro]: 6.51

Flexible Extended Auctions Mechanism – CMBC - EA - flex

Number of registered participants on CMBC-EA: **170** Number of active market participants [participants/month]: **28**

Bilateral Contracts Traded in April:

• Number: 24

- Total traded volume [MWh]: 1,205,116.800
- Average price (weighted mean) [euro/MWh]: 203.75
- Value [mil. euro]: 245.54

Traded Bilateral Contracts with Delivery in April:

- Number: 416
- Total traded volume [MWh]: 1,647,405.600
- Market Share of forecasted net consumption [%]: 39.17
- Average price (weighted mean) [euro/MWh]: 97.20
- Value [mil. euro]: 160.12

Continuous Negotiation mechanism

Number of registered participants on CMBC-CN: **183** Number of active market participants [participants/month]: **24**

Standard Contracts traded in April:

- Number of forward contracts: 620
- Total traded volume [MWh]: 45,413.00
- Average price (weighted mean) [euro/MWh]: 243.06
- Value [mil. euro]: 11.04

Traded Standard Contracts with Delivery in April:

- Number of forward contracts: **3,526**
- Total traded volume [MWh]: 225,144.00
- Market Share of forecasted net consumption [%]: 5.35
- Average price (weighted mean) [euro/MWh]: 109.54
- Value [mil. euro]: 24.66

Centralised Market with double continuous negotiation for Electricity Bilateral Contracts - April 2022

Number of registered participants on CM-OTC: **84** Number of active market participants [participants/month]: **36**

Bilateral Contracts Traded in April:

- Total traded volume [MWh]: 1,001,913.0
- Average price (weighted mean) [euro/MWh]: 203.94
- Value [mil. euro]: 204.33

Traded Bilateral Contracts with Delivery in April:

- Total traded volume [MWh]: 1,597,952.0
- Market Share of forecasted net consumption [%]: 38.00
- Average price (weighted mean) [euro/MWh]: 130.31
- Value [mil. euro]: 208.23

Centralised Market for Universal Service - April 2022

Number of registered participants on CMUS: **15** Number of active market participants [participants/month]: **1**

Contracts Traded in April:

- Number: 0
- Total traded volume [MWh]: 0
- Average price (weighted mean) [euro/MWh]: -
- Value [mil. euro]: 0.00

Traded Contracts with Delivery in April:

- Number: 0
- Total traded volume [MWh]: 0
- Market Share of forecasted net consumption [%]: 0.00
- Average price (weighted mean) [euro/MWh]: -
- Value [mil. euro]: 0.00

Centralised Market for Electricity from Renewable Energy Sources Supported by Green Certificates - April 2022

Number of registered participants on CME-RES-GC: **146** Number of active market participants [participants/month]: **16**

Contracts Traded in April:

• Number: **12**

Electricity:

- Total traded volume [MWh]: 42,032.0
- Average price (weighted mean) [euro/MWh]: 107.90
- Value [mil. euro]: 4.54

Green Certificates:

- Number: 332,936
- Average price (weighted mean) [euro/certificate]: 29.40

Traded Contracts with Delivery in April:

• Number: **41**

Electricity:

- Total traded volume [MWh]: 35,244.0
- Market Share of forecasted net consumption [%]: 0.84
- Average price (weighted mean) [euro/MWh]: 70.09
- Value [mil. euro]: 2.47

Green Certificates Market - April 2022

Number of registered participants on Green Certificates Market: 902

Green Certificates anonymous Centralised Spot Market

Number of active market participants [participants/month]: 326

Green Certificates traded in April:

- Number: 1,820,089
- Average price (weighted mean) [euro/certificate]: 29.40

Green Certificates anonymous Centralised Term Market

Number of active market participants [participants/month]: 57

Green Certificates traded in April:

- Number: 7,000
- Average price (weighted mean) [euro/certificate]: 29.40

Day Ahead Market for Natural Gas - April 2022

Number of registered participants on DAM-NG: **22** Number of active market participants [participants/month]: **0** Average price (weighted mean) [lei/MWh]: **-**Total traded volume [MWh]: **0** Value [mil. lei]: **0.00**

Centralised Market for Natural Gas - Trading Mechanism PCGN-LN - April 2022

Number of registered participants on PCGN-LN: **24** Number of active market participants [participants/month]: **0**

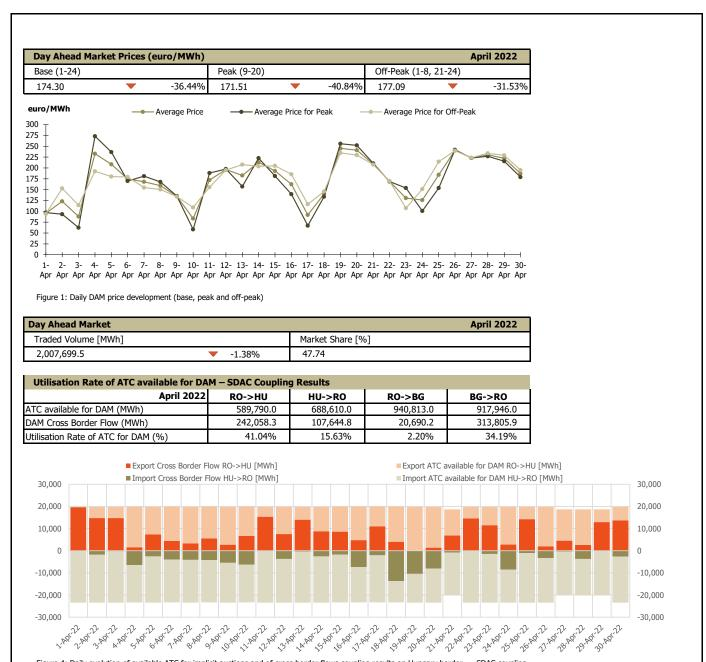
Standard Contracts traded in April:

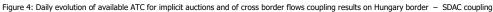
- Total traded volume [MWh]: 0
- Average price (weighted mean) [lei/MWh]: -
- Value [mil. lei]: 0.00

Traded Standard Contracts with Delivery in April:

- Total traded volume [MWh]: 0
- Average price (weighted mean) [lei/MWh]: -
- Value [mil. lei]: 0.00

For more information about the Power Market results of the analyzed month, the reader is referred to OPCOM website: <u>www.opcom.ro</u>





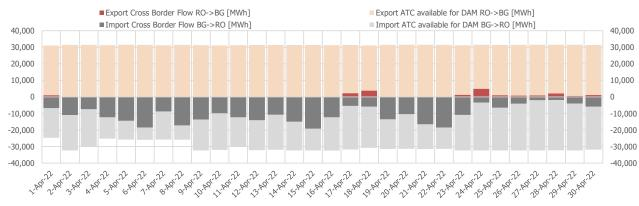


Figure 5: Daily evolution of available ATC for implicit auctions and of cross border flows coupling results on Bulgaria border – SDAC coupling
Centralised Market for Electricity Bilateral Contracts (CMBC-EA, CMBC-EA-Flex, CMBC-CN, PCE-ESRE-CV)
April 2022

Traded Volume with Delivery in the analysed month [MWh]		Market Share [%]			
2,025,874	-2.25%	48.17			
Centralised Market with double continuous negotiation for Electricity Bilateral Contracts					
Centralised Market with	double continuous negotiation for	or Electricity Bilateral Contract	s		
Centralised Market with	double continuous negotiation for	or Electricity Bilateral Contract	s April 2022		
	y in the analysed month [MWh]	Market Share [%]			

© ROMANIAN GAS AND ELECTRICITY MARKET OPERATOR

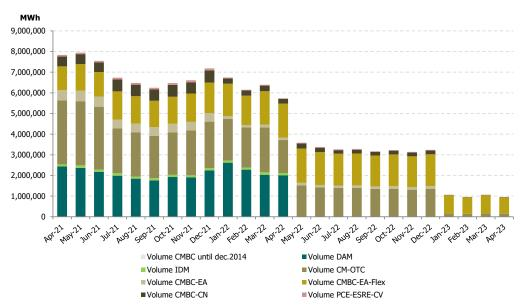


Figure 6: Monthly development of traded volumes on DAM and centralised market for bilateral contracts with delivery in the analysed period

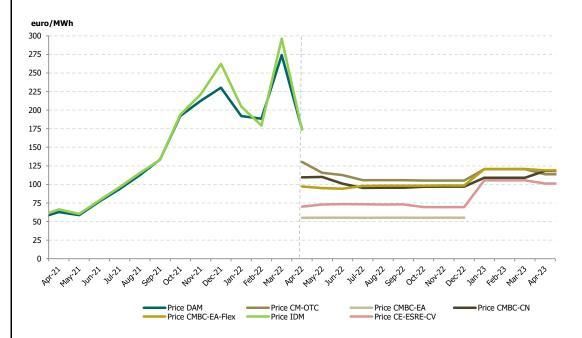


Figure 7: Monthly development of average price on DAM and on centralised market for bilateral contracts

Green Certificates anonymous Centralised Spot Market			
Number of Green Certificates		Price* [euro/certificate]	
1,820,089	+457.77%	29.40	

Green Certificates anonymo		April 2022	
Number of Green Certificates		Price* [euro/certificate]	
7,000	-	29.40	

*The price in Romanian currency was converted to euro using the average exchange rate for the previous year published by National Bank of Romania (NBR). This reference exchange rate respects the provisions of the Law 220/27.10.2008, with further amendments and additions.

Opcom

www.opcom.ro Bd. Hristo Botev 16-18 București 030236 ROMÂNIA